OPENING HOURS

Somerset House is open every day of the year except 25 December.

The following public spaces are open daily:

The Edmond J. Safra Fountain Court

Seamen's Hall & River Terrace 08.00 – 23.00

New Wing Mon-Sat: 08.00 – 23.00 Sun: 08.00 – 18.00

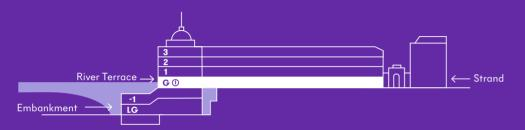
Somerset House Shop Mon, Tue, Sat, Sun: 10.00 – 18.00 Wed, Thu, Fri: 11.00 – 20.00

Standard exhibition times are as follows:

Mon, Tue, Sat, Sun: 10.00 – 18.00 Wed, Thu, Fri: 11.00 – 20.00

Please note that timings may vary so please check the individual exhibition or event online for specific information.

You can enter Somerset House from the Strand, Waterloo Bridge and River Terrace (at Ground level) or Embankment (at Lower Ground level)







MAP

Find your way around Somerset house

Welcome to Somerset House, London's working arts centre.

To find out what's on visit **somersethouse.org.uk**or ask a member of our team.

SEE AND DO

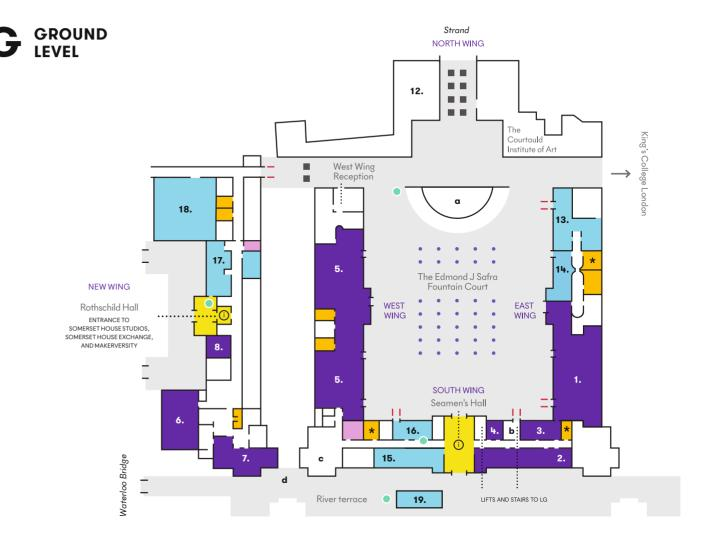
- 1. East Wing Galleries
- 2. Terrace Rooms
- 3. Courtyard Rooms
- 4. Courtyard Meeting Room
- 5. West Wing Galleries
- 6. Lancaster Rooms
- 7. River Rooms
- 8. Gallery 31
- 9. Embankment Galleries (LG)
- 10. Great Arch Hall (LG)
- 11. Screening Room (LG)
- 12. The Courtauld Gallery

EAT, DRINK & SHOP

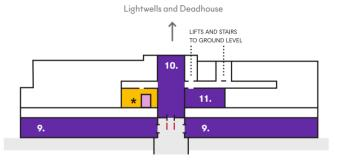
- 13. WatchHouse Cafe
- 14. Somerset House Shop
- 15. Dipna Anand Restaurant & Bar
- 16. E10 Cafe
- 17. Pennethorne's
- 18. Spring Restaurant
- 19. Terrace Bar (summer)
- i Information desk
 - ຖຸໍກູ້ 🎖 Toilets
- ي Toilets
 - Baby Changing Facilities
 - Drinking water & bottle refill
 - Step-free access

NOTABLE SITES

- a Statue of George III
- b Stamp Stair
- c Nelson Stair
- d Memorial to Civil Service Riflemen







Embankment